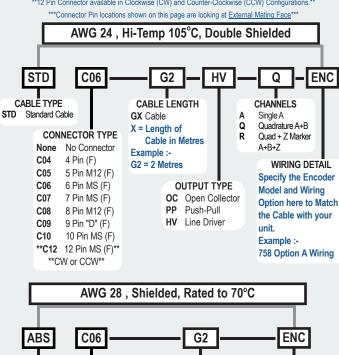
Accessories -Cables & Connectors

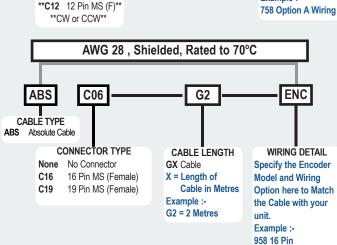


Cable & Connectors Ordering Guide

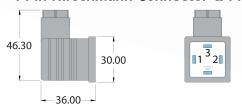
Your BEPC encoder is designed to produce a clean, stable and reliable signal in a variety of operating conditions. To ensure that your encoder signal reaches its intended destination—be it a counter, PLC or controller—use genuine BEPC cables and connectors. Our shielded cable and mating connectors have been tested to meet stringent standards for quality and performance. All cable assemblies are assembled in our in-house cable department in accordance with industry best practices.

To order just a connector - quote the code in the second box only. Contact Customer Service for details. **12 Pin Connector available in Clockwise (CW) and Counter-Clockwise (CCW) Configurations.**

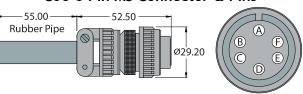




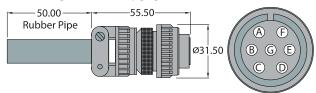
CO4 - 4 Pin Hirschmann Connector & Pins



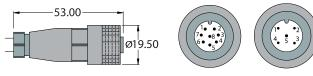
CO6 6 Pin MS Connector & Pins



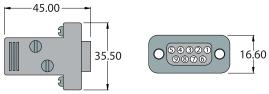
CO7 7 Pin MS Connector & Pins



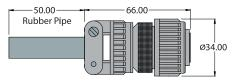
C08 & C05 8 Pin/5 Pin M12 Connector & Pins



C09 9 Pin "D" Connector & Pins



C10 10 Pin MS Connector & Pins



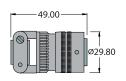


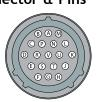
C19 19 Pin MS Connector & Pins

Ø37.00

C17 17 Pin MS Connector & Pins

ø35.50





C12 & C16 12/16 Pin MS Connectors & Pins

